# MAS-ML TOOL

# A Modeling Environment for Multi-agent Systems

## Enyo José Tavares Gonçalves

Universidade Federal do Ceará, Quixadá, CE, Brazil enyo@ufc.br

#### Kleinner Farias

Pontifícia Universidade Católica do Rio de Janeiro, Rio de Janeiro, RJ, Brazil kfarias@inf.puc-rio.br

#### Mariela I. Cortés

Universidade Estadual do Ceará, Fortaleza, CE, Brazil mariela@larces.uece.br

## Allan Ribeiro Feijó

Universidade Estadual do Ceará, Fortaleza, CE, Brazil allan.feijo@yahoo.com.br

#### Francisco Robson Oliveira

Universidade Estadual do Ceará, Fortaleza, CE, Brazil us.robson7@gmail.com

#### Viviane Torres da Silva

Universidade Federal Fluminense, Niterói, RJ, Brazil viviane.silva@ic.uff.br

Keywords: Multi Agents Systems modelling, MAS-ML 2.0, Graphical Modelling Framework.

Multi-Agent Systems (MAS) emerged as a promising approach for developing complex and distributed systems. However, tools that support development of MASs are essential for this approach is effectively exploited in industrial context. Therefore, there is a need for tools for the modeling of MAS, because create and manipulate models without support of an appropriate environment are tedious and error-prone tasks that demands time. This paper aims to satisfy this need by built a modeling environment domain specific to MAS, implemented as a plugin for Eclipse platform. The environment is based on MAS-ML, a modeling language for MAS. This work focuses the implementation of tool to MAS-ML static diagrams, according version 2.0 of the language.

# 1 INTRODUCTION

Abstract:

The software industry and academia have researched and supplied technology in order to attend the demand of building software systems increasingly complex. In this scenario, Multi-Agent Systems (MAS) emerged as promising approach in attempt to better manage this complexity. According Jennings and Wooldridge (Jennings and Wooldridge 2000), MAS can be understood as societies of agents where heterogeneous and autonomous entities that can work together for

similar or totally different purposes. MAS have become a powerful paradigm for software engineering (Mubarak 2008) and have been used successfully for the development of different systems types (Lind 2001) (Wooldridge and Ciancarini 2001). In this scenario, MAS modeling languages and tools have a central role in the development process.

The possibility of a single MAS may encompass multiple agent types with different internal architectures (Weiss, 1999) justify the existence of a language to support the modelling of different internal agent architectures. In this context, the MAS-ML (Multi-Agent

System Modeling Language) (Silva, Choren and Lucena 2007) was upgraded to comply with this requirement, resulting in the MAS-ML 2.0 (Gonçalves et al. 2010).

The utilization of CASE tools to support the software engineering processes is recommended in order to automate the involved activities. In particular, modelling tool increases the productivity and can be useful to ensure the well-construction of the models. Modelling tools are designed to endure the features and mechanics related to a specific modelling language.

MAS-ML defines three structural diagrams: class diagram, role diagram and organization diagram; and two dynamic diagrams: sequence and activities (Silva, Choren and Lucena 2007). This work aims the implementation of a modeling environment to support the MAS-ML static diagrams on the basis of the MAS-ML 2.0 metamodel.

This article is organized as follows. Section 2 presents a theory related to MAS-ML language. In Section 3 the environment is presented, describing some of its benefits, limitations, mentioning some issues on implementation. In Section 4 a case study is presented. In Section 5, the related works are confronted with these paper contributions. Finally, Section 6 presents the conclusions and future work.

#### 2 MAS-ML 2.0

MAS-ML 2.0 (Gonçalves et al. 2010) is an extension of MAS-ML (Silva, Choren and Lucena 2007) modeling language in order to support the modeling of: (i) simple reflex agents, (ii) Model based reflex agents and (iii) goal-based agents with the planning and (iv) utility-based agents.

In practical terms, the aforementioned extension of two involved the creation meta-classes: AgentPerceptionFunction, which represents the agent and AgentPlanningStrategy, represents the planning agent. Both classes are specializations of the BehavioralFeature meta-class from UML. Additionally, four stereotypes were created: formulate-goal-function that represents the formulation of agent goal; formulate-problem-function that represents the formulation of the problem; next-function, that represents the updating of the agent beliefs; and utilityfunction that represents the utility degree based on the current action (Gonçalves et al. 2010).

From the new elements in metamodel, the agent's representation in MAS-ML diagrams has increased four graphical variants, where each one represents each of the internal architectures mentioned above. In consistence with the new agent representations, the agent role representation was associated to three

representations: (i) the original MAS-ML representation, (ii) a representation without goals, related to model-based reflex agents, and (iii) a representation without goals and beliefs, related to simple reflex agents. The MAS-ML diagrams was modified related the new features for the modeling the internal agent architectures.

## 3 MAS-ML TOOL DEVELOPMENT

This section presents the functions, technologies and details related to the development of the specific domain modeling environment, MAS-ML tool.

Model driven approach was used, where the central model and larger abstraction is the self MAS-ML metamodel. The metamodel represents the derivation process start point that occurs along a set of transformations. Five steps realized during the development are described follow:

**Domain Model** – first, the MAS-ML metamodel was specified using the EMOF (*Essential Meta-Object Facility*), a metamodel definition language. The stereotypes were added to ActionClass by ActionSemantics resource, this semantic present the options: 0- without stereotype, 1- next-function, 2 – utility-function, 3- formulate problem-function and 4- formulate-goal-function.

 $\begin{tabular}{ll} \textbf{Graphical Definition Model} &- & In this step are defined the entities and its properties, and relationships. \\ The metamodel entities and relationships were used. \\ \end{tabular}$ 

**Tooling Definition Model** – In this step are specified which elements will be exist in tool palette. This step receives the domain model and definition model cited previously.

Mapping Model – In this step a mapping between the domain model, graphical model and tooling model is building:. The mapping generated was used as input of the transformation process, which objectify create a model platform specific. A set of six validating rules defined using OCL (Object Constraint Language) are used to check if model was right formed (Table 1).

Table 1: Validation rules description.

Rule	Purpose
Rule 1	If agent has plan then it have goal, belief and action.
Rule 2	If agent has plan then it do not have perception.
Rule 3	If agent has a goal, it has a plan or planning
Rule 4	If agent has planning, it has belief, goal, perception and action.
Rule 5	If agent has plan, it has not planning
Rule 6	If agent has planning, it has not plan

**Tooling Generate** – The next step, according the generative approach (Czarnecki and Eisenecker, 2000),

is the code generation according to the model created on last step. The GMF (*Graphical Eclipse Framework*) (GMF, 2011) is used, which provide a generative component and a runtime infrastructure to develop graphical editors. Follow each diagram development will be described.

# 3.1 Class Diagram Development

The MAS-ML tool Class Diagram resultant available the following elements: 1) Nodes: Class, AgentClass, OrganizationClass, EnvironmentClass, ActionClass, PlanClass, Property, Operation, goal, belief, Perception and Planning; 2) Relationships: Association, Inhabit, Dependency, Generalization, Aggregation and Composite 3) Notes.

Moreover, the tool can validate the diagrams according the generation rules. These rules validate the internal architectures representation.

# 3.2 Organization Diagram Development

Results of class diagram development were used to create the organization diagram. Additionally, agent rules and object rules were represented according MAS-ML 2.0 and the relationships ownership and play, part of organization diagram, were added. The inhabit relationship have the semantics changed to allow agents, agent rules and organization inhabit the environment. The association, dependency, generalization, aggregation and composition were removed. These new elements were in domain model and graphical model, but they were not used in class diagram (Section 3.1).

# 3.3 Role Diagram Development

Results of class diagram and organization diagram development were used to create the role diagram, since some entities are same in both diagrams. Thus, the MAS-ML 2.0 metamodel was used too.

Some elements were preserved: Class, Agent Role and Object Role. Similarly the Association, Control, Dependency, Generalization and Aggregation relationships. The graphical representation of elements, relationships and diagrams of MAS-ML tool are presented in next section through a case study.

## 4 CASE STUDY

This section presents a MAS to Moodle using MAS-ML tool. Initially the Moodle will be described and after the modelling will be present.

## 4.1 Moodle

The use of computational tools has a positive impact on educational activities. Teachers, students and the system interact through technological resources, sharing the same workspace and solving problems in a joint manner, supported by technologies of distance communication.

Typically, collaborative learning environments emphasize the Computer-Mediated Communication (CMC), with tools that enable synchronous (chat rooms, video conferencing) and asynchronous (email, whiteboard) communications.

In this context highlight the Virtual Learning Environment MOODLE (MOODLE, 2011). It is based on social constructionism and assumes that people learn best when engaged collaboratively in a social process of knowledge construction.

# 4.2 Modelling a MAS to Moodle with MAS-ML tool

Six agents were proposed to Moodle: LearningPartnerAgent, SearcherInformationAgent, PedagogicAgent, UsageHelperAgent, TeamMakerAgent and CoordinatorAgent. Follow, these agents are described and each MAS-ML tool model is presented.

**LearningPartnerAgent** (Figure 1): Modeled as a model based reflex agent. This agent selects messages of support and reinforcement for students to display based on the difficulties and successes he has in the discussions and / or the proposed tasks and / or content.




Figure 1: Learning Partner Agent created in MAS-ML tool

**PedagogicAgent** (Figure 2): It is a goal-based agent with planning. Its function is to help the student through messages related to the theme on which he is involved in different courses and disciplines that participate. It also suggested courses and subjects that are related to the student interests.

**UsageHelperAgent** (Figure 3): Modeled as a simple reflex agent. It is responsible for providing tips on how to make better use of specific tools.

**TeamMakerAgent** (Figure 4): Modeled as a utility based agent, its function is to form or join groups according to the proposed subject or learning profile suggested by the trainer.

```
◆ PedagogicAgent
                             «AgentClass Goal»
<<goal>> accompanyStudentInterdisciplinary : boolean -> accompanySt...
                            «AgentClass Belief»
<<belief>> beliefsPedagogic : String = beliefsPedagogic.pl :
                          «AgentClass Perception»
+ <<perceives>> {existentCourses, disciplineCourse, studentCourse
+ thematicCourseStudent, disciplineStudent, thematicDisciplineStudent}
                          «AgentClass Planning»
+ <<pl>+ <<pl>planning>> accompanyStudent -> accompanyStudentInterdisciplinary
                           «AgentClass Action»
+ {} connectCourses {}
+ {} connectDisciplines {}
  {} proposeRelatedDisciplines {}
   { } proposeRelatedCourses {}
   {} adviseStudentCoursesDescription {}
   {} adviseStudentDisciplinesDescription {}
+ {} searchInformationDisciplineCourse {}
+ <<Formulate-Goal-Function>> goalFuncPedagogic
+ <<Formulate-Problem-Function>> probFuncPedagogic
+ <<Next-Function>> nextPedagogic
```

Figure 2: Pedagogic Agent created in MAS-ML tool.

```
◆ UsageHelperAgent
                                «AgentClass Perception»
 + <<pre>+ <<pre>+ <<pre>perceives>> perceptionUsage {perceptionForum, perceptionParticipant.

    perceptionCalendar, perceptionRecentActivitiesAllParticipants,

    perceptionActiveEdition, perceptionConfigurations, perceptionDesignateFunctions,

 + perceptionScoreReport, perceptionCategoryItemView, perceptionCourseScale,

    perceptionFont, perceptionImport, perceptionExport, perceptionConfigurationCourse

    perceptionPreferencesScoreReport, perceptionTeams, perceptionBackupCourse,

    perceptionRestore, perceptionConfigureCourse, perceptionReports,

    perceptionQuestions, perceptionFiles, perceptionProfile}

                                 «AgentClass Action»
 + {} showClueForum {}
                                                {} showClueConfigurationCourse {}
 + {} showClueParticipants {}
                                                            {} showClueImportFile {}
 + {} showClueCalendar {}
                                                            {} showClueExportFile {}
 + {} showClueRecentActivityAllParticipants {}
                                                                 {} showClueFont {}
 + {} showClueActiveEdition {}
                                                                  {} showClueFiles {}
 + {} showClueConfigurations {}
                                                               {} showClueTeams {}
 + {} showClueDesignateFunctions {}
                                                       {} showClueBackupCourse {}
 + {} showClueScoreReport {}
                                                              {} showClueRestore {}
 + {} showClueCategoryItemView {}
                                                     {} showClueConfigureCourse {}
 + {} showClueCourseScale {}
                                                              {} showClueReports {}
   {} showClueQuestions {}
                                              {} showCluePreferencesScoreReport {}
+ {} showClueProfile {}
```

Figure 3: Usage Helper Agent created in MAS-ML tool.

**SearcherInformationAgent** (Figure 5): Agent-based goal with plan. This agent is responsible for locating people within Moodle environment are involved in related disciplines and groups the same topic of the student. Additionally, this agent search for documents (pages, projects and other digital objects) that related with the topic of interest.

**CoordinatorAgent** (Figure 6): Modeled as a goal-based agent with planning, this agent should be

responsible for ordering the actions of other agents, thus mediating the same conversation.

```
◆ TeamMakerAgent
                          «AgentClass Goal»
  <goal>> makeTeamByAffinity: boolean -> helpMakeTeams:
<<goal>> makeTeamByLearningProfiles : boolean -> helpMakeTeams :
                         «AgentClass Belief»
<<belief>> beliefsMakerTeams : String = beliefsMakerTeams.pl :
                       «AgentClass Perception»
+ <<perceives>> percepcaoCriarGrupo {perceberFormacaoDoGrupo,
+ perceberTemas, perceberDisciplinaDosUsuarios
+ perceberCursoDosUsuarios, perceberPerfilDosUsuários}
                        «AgentClass Planning»
+ <<planning>> helpMakeTeams ->
+ makeTeamByAffinity, makeTeamByLearningProfiles
                         «AgentClass Action»
  {} showFormationClue {}
  {} createTeamByProfile {}
  {} createTeamByAffinity {}
  {} composeTeamByAffinity {}
  {} composeTeamByProfile {}
  {} searchSupportInformations {}
  {} parnerLearningStudent {}
+ <<Next-Function>> nextFunctionTeam
+ <<Formulate-Problem-Function>> probFuncPerceivesTeam
+ <<Formulate-Goal-Function>> FormGoalMakerTeam
+ < < Utility-Function > > utilMakeOrPartnerTeams
```

Figure 4: Team Maker Agent created in MAS-ML tool.

```
♦ SearcherInformationAgent

«AgentClass Goal»

<<goal>> connectPeople: boolean -> searchInformationPeople:

<<goal>> connectDocuments: boolean -> searchInformationDocuments:

«AgentClass Belief»

<<br/>
<<br/>
«AgentClass Belief»

<<br/>
<belief>> beliefsSearcher: String -> beliefsSearcher.pl:

«AgentClass Action»

+ {} searchPeople{}

+ {resultPeople!=null} showRelatedPeople {}

+ {responseSearcher!=null} showRelatedDocuments {}

+ SearchInformationPeople {localizePeople, showRelatedPeople} -> connectPeople

+ searchInformationDocuments {localizeDocuments, showRelatedDocuments} -> connectDocuments
```

Figure 5: Searcher Information Agent created in MAS-ML tool.

```
◆ CoordinatorAgent
                          «AgentClass Goal»
 <<goal>> maximizeLearning = boolean -> requestAction :
                         «AgentClass Belief»
 <<belief>> beliefsCoordinator : String = beliefsCoordinator.pl :
                      «AgentClass Perception»
 + <<perceives>> perceivesCoordinator {searcherInformationRequest,
 + teamMakerAgentRequest, PedagogicAgentRequest,
 + learningPartnerAgentRequest }
                        «AgentClass Planning»
 + <<planning>> maximizeLearning -> maximizeLearning
                        «AgentClass Action»
   {} requestInformationSearch {}
   {} requestTeamMaker {}
   {} requestPedagogicPartner {}
   {} requestLearningPartner {}
+ <<Formulate-Goal-Function>> goalFuncCoordinator
 - <<Formulate-Problem-Function>> probFuncCoordinator
+ <<Next-Function>> nextCoordinator
```

Figure 6: Coordinator Agent created in MAS-ML tool.

Six agent roles associated to an agent showed were proposed to Moodle: LearningPartner (Figure 7), Pedagogic (Figure 8), TeamMaker (Figure 9), SearcherInformation (Figure 10), UsageHelper (Figure 11) and Coordinator (Figure 12). Follow, the agent role model in MAS-ML tool is presented.

◆ LearningPartner
«AgentRoleClass Right»
<<ri>cyright>> showSupportMessage, showReinforcementMessage, CreateTeams, searchSupportInformation, studentAccompaniment
«AgentRoleClass Duty»
<<duty>>compareTeam
«AgentRoleClass Belief»
<<br/><<br/>>belief>> beliefsLearning : String = beliefsLearning.pl
«AgentRoleClass Protocol»
Notify{ messsage: { label: Nofity, content: showSupportMessage, showReinforcementMessage, sender: LearningPartner, receiver: Student } }
RequestCoordinator { message: { label: RequestTask, content: searchSupportInformation, creationGroup, pedagogicParnerStudent, sender: LearningPartner, receiver: Coordinator } }

Figure 7: Learning Partner Role created in MAS-ML tool.

◆ Pedagogic «AgentRoleClass Right» <<ri>right>> proposeRelatedDisciplines, proposeRelatedCourses,</ti> adviseStudentCoursesDescription, adviseStudentDisciplinesDescription, searchInformationDisciplineCourse «AgentRoleClass Goal» <<goal>> accompanyStudentInterdisciplinary : boolean -> accompanyStudent : «AgentRoleClass Duty» <<duty>> connectCourses, connectDisciplines «AgentRoleClass Belief» <<belief>> beliefsPedagogic : String = crencasPedagogico.pl «AgentRoleClass Protocol» Notify { messsage: { label: Notify, content: proposeRelatedDisciplines, ProposeRelatedCourses, adviseStudentCoursesDescription, adviseStudentDisciplinesDescription, sender : Pedagogico, receiver: Student } } RequestCoordinator { message: { label: RequestTask content: searchInformationCourseDiscipline, sender: Pedagogic, receiver: Coordinator } }

Figure 8: Pedagogic Role created in MAS-ML tool.

◆ TeamMaker «AgentRoleClass Right» <right>> showFormationClue, createTeamByProfile, createTeamByAffinity, composeTeamByAffinity, composeTeamByProfile, searchSupportInformations parnerLearningStudent «AgentRoleClass Goals <goal>> makeTeamByAffinity: boolean -> helpMakeTeams: <<goal>> makeTeamByLearningProfiles : boolean -> helpMakeTeams : «AgentRoleClass Belief» <<br/>
<<br/>belief>> beliefsMakerTeams : String = beliefsMakerTeams.pl «AgentRoleClass Protocol» NotifyFormation { message: { label: FormationClue, content: createTeamClue, sender: TeamMaker, receiver: Coordinator } } NotifyCompose { message: { label: compose, content: composeGroupInformation, sender: TeamMaker, receiver: Coordinator, Student } } GroupNotification { message: { label: NotificationGroup, content: Welcome to Group, sender: TeamMaker, receiver: Student } } RequestCoordinator { message: { label: RequestTask, content: sendSupportInformation sender: TeamMaker, receiver: Coordinator } }

Figure 9: Team Maker Role created in MAS-ML tool.

Finally, Figure 13 depicts the Role Diagram for Moodle MAS and Figure 14 depicts the Organization Diagram for Moodle MAS.

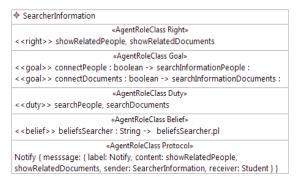


Figure 10: Searcher Information Role created in MAS-ML tool.

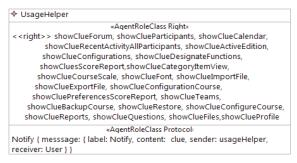


Figure 11: Usage Helper Role created in MAS-ML tool.

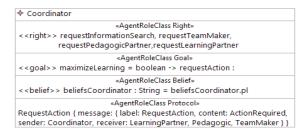


Figure 12: Coordinator Role created in MAS-ML tool.

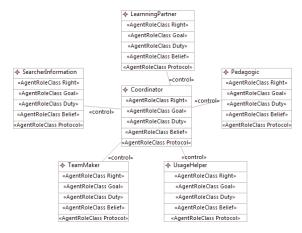


Figure 13: Role Diagram created in MAS-ML tool.

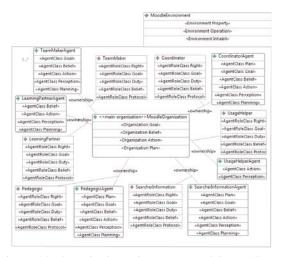


Figure 14: Organization Diagram created in MAS-ML tool.

## 5 RELATED WORKS

Whereas a broad scope in relation to support tools for the modeling of SMAs (AgentTool 2011) (Padgham, Winikoff Thangarajah and 2008). However, a key issue is that the tools are projected to support the diagram construction in an specific modeling language. Thus, the advantages and limitations of these languages are propagated to the tools that implement them.

Considering the already existent modeling tools related to MAS-ML, VisualAgent (De Maria et al. 2005) is a software development environment that aims to assist developers in the specification, design and implementation of MASs.

VisualAgent is based on the original MAS-ML metamodel. Consequently, the support to the modeling for agents with different internal architectures can be limited. VisualAgent neither model checking mechanism is provided. The absence of this feature in VisualAgent can compromise the quality of models and generated code. Moreover, the lack of documentation and source code access hinders their project continuity.

## 6 CONCLUSIONS

This paper presents a tool that represents a concept proof of modeling language MAS-ML, focused on static diagrams. In their current version, MAS-ML 2.0 incorporates features to model rational agents in an appropriate manner, providing a better level of abstraction to represent the internal characteristics of SMAs. With the environment is possible, support the modeling activity, check the correctness of the models

construction and hold their persistence. In the context of the model oriented development, the diagrams can be used in the transformation process to code generation in specific agent platforms.

As future work, some improvements can be made on the graphical representation of builders to represent with more faithfulness the proposed representation in the MAS-ML metamodel. Additionally, support for modeling of dynamic diagrams of the MAS-ML 2.0.

# **ACKNOWLEDGEMENTS**

The authors are grateful to F. R. Oliveira and F. J. Maia for useful comments and suggestions. A. Feijó acknowledges CNPq/Brazil for financial support.

#### REFERENCES

agentTool (2011), Available in http://agenttool.cis.ksu.edu/, Accessed in 10 January of 2011.

Czarnecki, K.; Eisenecker, U. (2000). Generative Programming - Methods, Tools, and Applications, Adison-Wesley, June 2000.

De Maria, B. A.; Silva, V. T.; Lucena, C. J. P.; Choren, R. (2005). VisualAgent: A Software Development Environment for Multi-Agent Systems. Proceedings of the 19 Brazilian Symposium of Software Engineering, Tool Track, Brazil.

GMF (2011). Available in www.eclipse.org/modeling/gmf/, Accessed 10 January of 2011.

Gonçalves, E. J. T.; Cortés, M. I.; Campos, G. L.; Silva, V. T. (2010). Extending MAS-ML to Model Proactive and Reactive Software Agents. 12th International Conference on Enterprise Information System, Portugal.

Jennings, N.; Wooldridge, M. (2000), Agent-Oriented Software Engineering, In *Bradshaw*, J. (Ed.) Handbook of Agent Technology, AAAI/MIT Press.

Lind, J. (2001), Issues, In: Ciancarini P. e Wooldride M., Agent-Oriented Software Engineering, LNCS 1957, Germany, Springer, p.45-58.

MOODLE. Course Management System. Available in: http://moodle.org/. Accessed in January 10, 2011.

Mubarak, H. (2008), Developing Flexible Software Using Agent-Oriented Software Engineering, *IEEE Software*, Sep/Oct, IEEE Computer Society, pp. 12-15.

Padgham, L.; Thangarajah, J.; Winikoff, M. (2008) Prometheus Design Tool, in 23th AAAI Conference on Artificial Intelligence, Chicago, EUA, pp.1882-1883.

Silva, V. T.; Choren, R.; Lucena, C. J. P. de (2007). MAS-ML: A Multi-Agent System Modeling Language. In: Conference on Object-oriented programming, systems, languages, and applications, 18th annual ACM SIGPLAN; CA, USA, ACM Press, pp. 304-305.

Wooldridge, M.; Ciancarini, P. (2001), Agent-Oriented Software Engineering: the State of the Art, In Agent-Oriented Software Engineering, LNCS1957, Springer, p. 1-28.